
# 7.2 Panel

# Commercial Roof and Wall Panel

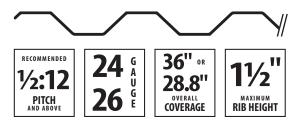


# **Symmetrical** and strong for contemporary design.

Available in 24 and 26 ga., our 7.2 panel is a great choice for both commercial and industrial applications. This exposed fastener panel can be installed horizontally or vertically. It's symmetrical, repeating pattern gives the classic deep-rib look that architects love, and is great for canopies and carports.

7.2 panel is available in both 36" and 28.8" coverage.

- Excellent load and spanning strength.
- Available in 36" and 28.8" coverage.
- Ideal for canopies, carports, and low-pitch commercial roofs.



10274 W 600 South Mentone, IN 46539 574-353-7701 Fax: 574-353-7183



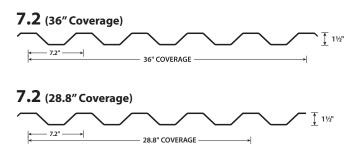
NIFFTONE.COM

# Choose CentralGuard® for the best protection and a lifetime warranty.

CentralGuard is our specific combination of everything that goes into making the highest-quality metal panels. Available on our Prime panels, the CentralGuard name is a guarantee that you have the best protection and a lifetime paint warranty.

Choose Prime for the perfect balance of fade protection, rust blocking, and dent resistance. Upgrade to Ultra for projects that demand the ultimate dent resistance.

	OUR BEST SELLER!	ULTIMATE DENT RESISTANCE
FADE PROTECTION	<b>PRIME</b> CentralGuard	<b>ULTRA</b> CentralGuard
Paint Warranty	LIFETIME	
Paint Thickness	THICKER 1.0 mil	
Fade Warranty	30-YEAR	
Fade Protection	<b>4</b>	
RUST BLOCKING		
Advanced Rust Blocking	✓	✓
Perforation Warranty	20-YEAR	20-YEAR
Substrate Thickness	1.60 mil	1.60 mil
DENT RESISTANCE		
Advanced Dent Resistance	44	<b>√</b> √
Steel Thickness	THICK	THICKEST
Steel Gauge	26 ga.	24 ga.



Find more information at **NIFFTONE.COM** 

## MINIMUM SPECIFICATIONS

FOR PRIME PAINTED PANELS

**GAUGE** 

26 ga. | 24 ga.

#### **STEEL THICKNESS**

26 ga. 0.0185" | 24 ga. 0.023"

#### **PAINT THICKNESS**

Top coat paint: .70 mil Top coat primer: .30 mil Bottom coat backer: .35 mil Bottom coat primer: .35 mil

#### **TOTAL THICKNESS**

26 ga. 0.0202" | 24 ga. 0.0247"

#### **RUST PROTECTANT SUBSTRATE**

Galvalume® AZ50

#### **STEEL STRENGTH**

80,000 PSI (26 ga.) | 50,000 PSI (24 ga.)

#### **PAINT SYSTEM**

**SMP** 

#### WARRANTY

Lifetime limited paint adhesion 30-yr. chalk and fade 20-yr. Galvalume perforation

### COLOR AVAILABILITY

#### **36" COVERAGE PRIME**

- Brilliant Galvalume
- Burnished Slate Gray
- Charcoal Light Stone

#### **36" COVERAGE ULTRA**

Galvalume

#### **28.8" COVERAGE PRIME**

- Brilliant
- Gallery
- BrownBurgundy
- GalvalumeGray
- Burnished Slate
- Hawaiian
- Colony
- Hunter
- Copper Metallic
- Light Stone
- Crimson
- Polar
- CharcoalDesert
- RusticTan
- Fern